

Hospital Respiratory Care

-1/8- FSN86600059

June 2021

## URGENT – Field Safety Notice Philips V60/V60 Plus Ventilators

#### Information regarding High Flow Therapy Option

Dear Customer,

A problem has been detected in the Philips V60/V60 Plus ventilators that could pose a risk to patients or users. All units with High Flow Therapy option enabled are impacted. These ventilators include all V60 Plus ventilators and all V60 ventilators upgraded to enable High Flow Therapy (software version 3.00 and 3.10). This Field Safety Notice is intended to inform you about:

- what the problem is and under what circumstances it can occur,
- the actions that should be taken by the customer/user to prevent risks for patients or users, and
- the actions planned by Philips to correct the problem.

# This document contains important information for the continued safe and effective use of your equipment

Please review the following information with all members of your staff who need to be aware of the contents of this communication. It is important to understand the implications of this communication.

Please retain a copy with the equipment Instruction for Use.

The V60/V60 Plus ventilators equipped with High Flow Therapy option (Software Version 3.00 and Software Version 3.10) are designed with a safety mechanism to limit the amount of pressure that can be delivered to the patient when the ventilator is operating in High Flow Therapy. If the high flow therapy pressure reaches the maximum limit, the ventilator will sound the "Cannot Reach Target Flow" (CRTF) alarm and will reduce the pressure, which will simultaneously decrease the flow rate. In these cases, where flow rate decreases due to device reaching the maximum pressure, patients may experience oxygen desaturation, increased work of breathing and respiratory distress resulting in clinical deterioration needing escalation in medical treatment.

If you need any further information or support concerning this issue, please contact your local Philips representative: <a href="https://www.englished-contact-details-to-be-completed-by-the-KM/">Philips representative contact-details-to-be-completed-by-the-KM / country</a>

This notice has been reported to the appropriate Regulatory Agency.

Philips regrets any inconveniences caused by this problem.

Sincerely,

A) M/S

David McGrath Head of Quality and Regulatory, HRC

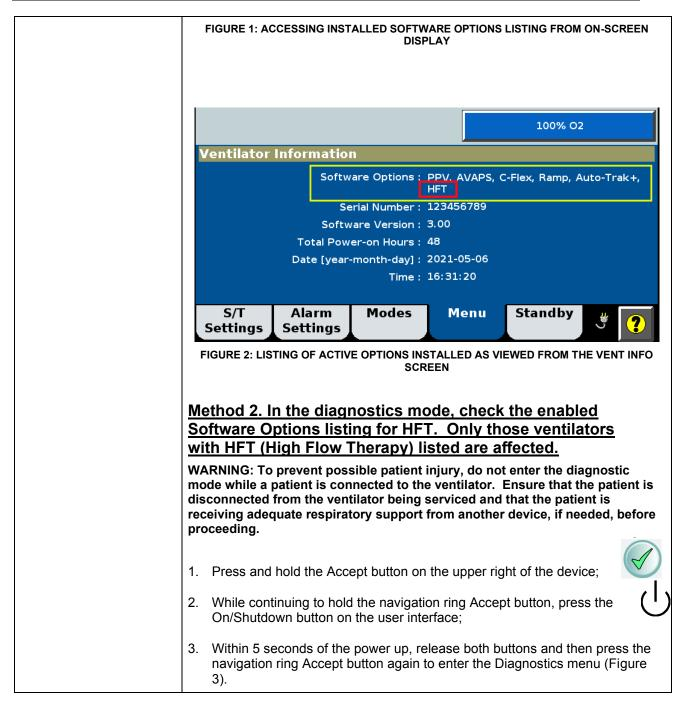


<b>AFFECTED PRODUCTS</b> Respironics California, LLC V60/V60 Plus ventilators equipped with High Flow Therapy option (Software Version 3.00 or Software Version 3.10)	l i
<b>PROBLEM</b> <b>DESCRIPTION</b> The V60/V60 Plus ventilators equipped with High Flow Therapy option (Softw Version 3.00 and Software Version 3.10) are designed with a safety mechanis to limit the amount of pressure that can be delivered to the patient when the ventilator is operating in High Flow Therapy. In situations where the high flow therapy pressure reaches the maximum limit, the ventilator will sound a low priority, "Cannot Reach Target Flow (CRTF)" alarm and reduces the pressure which also simultaneously decreases the flow rate to a level below what was by the clinician for as long as the condition persists.	-
The "Cannot Reach Target Flow" alarm can be identified by the sound of a or (1) second "beep" at a minimum of 55dBA and will pulsate every 20 seconds. When the alarm sounds, the main screen of the ventilator will displ "Cannot Reach Target Flow". In the event of a CRTF condition, an audible al may also be broadcasted via institutional/central alarm notification systems (where available) and via the screen display of the device. The Philips Remote/Nurse Call alarm will only provide audible notification for high priority and inoperative condition alarms.	ay
While using a High Flow Nasal Cannula, potential factors that could contribute but not limited to reaching the maximum high flow therapy pressure limit are: 1. compression of the cannula, 2. kinks in the tubing, 3. mucus plug blocking flow, 4. patient movement, 5. positioning, 6. coughing, 7. blockage in the gas pathway, 8. and the inappropriate size of the nasal cannula for the flow setting	he
<b>HAZARD INVOLVED</b> When V60 ventilators with HFT option upgrade and V60 Plus ventilators reactive the maximum high flow therapy pressure limit, the CRTF alarm will sound and the flow rate will decrease in order to decrease the pressure.	
In some cases, patients may experience oxygen desaturation as a result of the decrease in flow rate, which can be characterized as moderate or severe hypoxemia.	e
ACTION TO BE TAKEN BY CUSTOMER / USER (1) Monitor the patient's SpO2 continuously; (2) All patients that are dependent on supplemental oxygen, and at risk of	y
<ul> <li>clinical deterioration should be under constant and close monitoring be the clinician to prevent dangerous drops in blood oxygen levels, work breathing and respiratory distress and resulting escalation in medical treatment</li> <li>(3) Respond to all alarms urgently, regardless of alarm priority;</li> <li>(4) If the patient cannot be constantly and closely monitored by the clinic do not use HFT In addition;</li> <li>(5) Refer to and follow the attached user manual addendum titled "V60 F</li> </ul>	

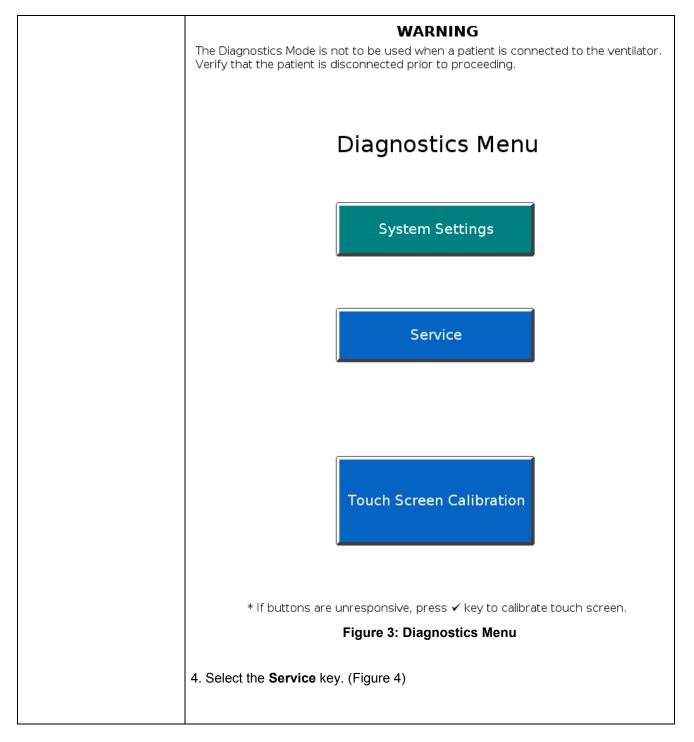


	Features". This user manual addendum provides additional technical details about the CRTF alarm functionality.			
	For additional information and education regarding this issue, please watch the "Understanding HFT" video located at the following link <u>https://www.learningconnection.philips.com/en/V60_V60Plus-education</u> .			
	Complete, sign, and return the Acknowledgment and Receipt Form at the end of this letter.			
ACTIONS PLANNED BY PHILIPS	Philips is releasing this Field Safety Notice Letter to make customers aware of the potential High Flow Therapy issues described above and how to address them.			
	The user manual addendum attached to this letter will be included with new V60 Plus Ventilators, and V60 ventilator HFT Field Upgrade Kit.			
	This addendum is also available at <u>www.philips.com/hrcmanuals</u> under the V60/V60 plus link titled "V60 Plus User Manual Addendum - High-Flow Therapy Safety and Alarm Features".			
	Philips is developing a technical correction and will notify customers when the correction is available.			
HOW TO IDENTIFY AFFECTED PRODUCTS	All units with High Flow Therapy option enabled are impacted. These ventilators include all V60 Plus ventilators and all V60 ventilators upgraded to enable High Flow Therapy (software version 3.00 and 3.10).			
	Below are two methods in identifying affected ventilators.			
	Method 1. Check the ventilator for the HFT enabled option.			
	The review of options installed on the ventilator may be viewed on the display while the ventilator is in operation. Select the <b>Menu</b> tab at the bottom of the screen and then select <b>Vent Info</b> . (See <b>Figures 1</b> and <b>2</b> )			
	100% 02			
	Menu			
	Brightness Loudness Mask/Port Vent Info			
	Screen Lock Auto-Trak+			
	S/T Alarm Modes Menu Standby 🖞 ?			

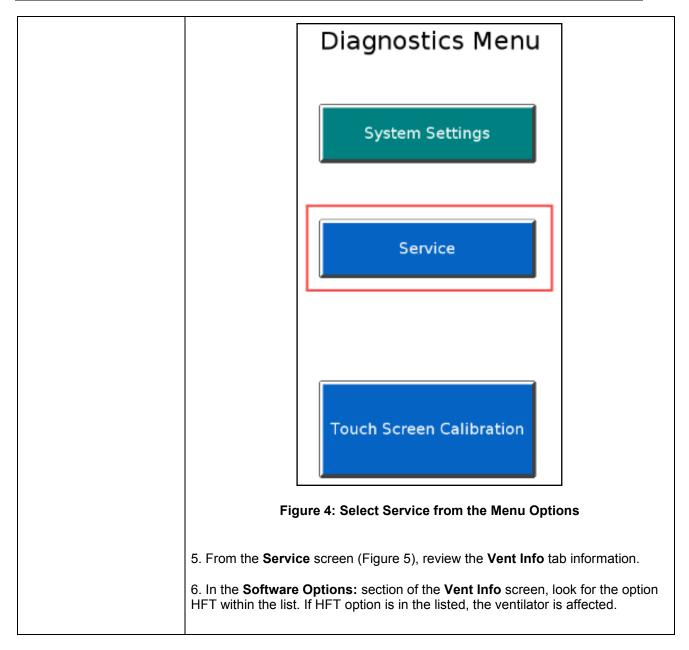














			PV. AVAPS, C-Flex, Ram FT	ıp, Auto-Trak+,
		Serial Number : 1		
		Software Version : 3		
		Total Power-on Hours : 4		
		Since Last PM : 2	4	
		PIC Software Version : 1	.20	
		Boot Software Version : 1	.10	
	U	pdater Software Version : 3	.00	
	Boot	Loader Software Version : 1	.10	
		CPU PLD Version: 1	7	
		PMC PLD Version: 8		
		Battery Lot ID :		
		Battery Mfg Date :		
	PCBA :	P/N :	S/N :	Hours :
	CPU	1054353	VS5550103	48
	Data Acquisitio	n 1054354	VS5550104	48
	Power Manage	ement 1054355	VS5550105	48
	Blower Contro	I 1054356	VS5550106	48
	Air Flow Senso	r 1054357	VS5550107	48
	O2 Flow Senso	or 1054358	√S5550108	48
	Info	Pneumatics Outputs	Misc	
FURTHER NFORMATION AND SUPPORT	If you need any furth contact your local P	b tab. Refer to the So Info So ner information or sup hilips representative:	port concerning th	is issue, please



Hospital Respiratory Care

-8/8- FSN86600059

June 2021

## URGENT – Field Safety Notice Philips V60/V60 Plus Ventilators

### Information regarding the High Flow Therapy Option

### Acknowledgement and Receipt Form Response is Required

**Customer Information:** 

Form Completed By & Title:	
Contact Name:	
Telephone Number:	
Email Address:	
Facility Name:	
Street Address:	
City, State, Zip Code:	
Country:	

I have read and understand the instructions provided in the notification letter. Yes 🗌 No 🗌

Signature: \_\_\_\_\_ Date: \_\_\_\_\_

Please return the completed and signed reply form to: <Reply form return details to be completed by the KM / country>.

If you experience difficulty in carrying out the instructions contained in this communication, contact your local Philips representative: <a href="https://www.science.com"></a> <a href="https://www.science.com">www.science.com</a> <a href="https://www.science.com"/>
com</a> <a href="https://